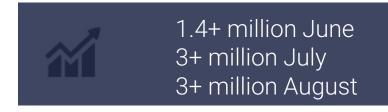
#### XENETA


Xeneta Product Development March 2018

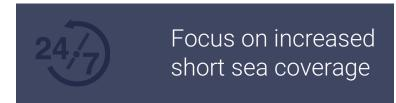


## Data Growth and Quality



■ Tightened data quality algorithms 2 times in the last 6 months





 Improved regional aggregations: changes to Med structure coming up immediately

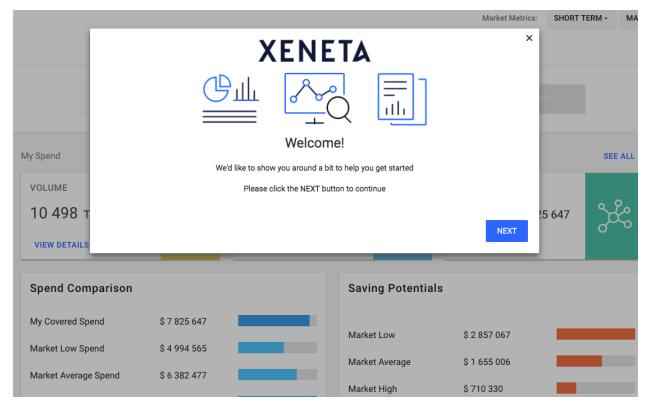


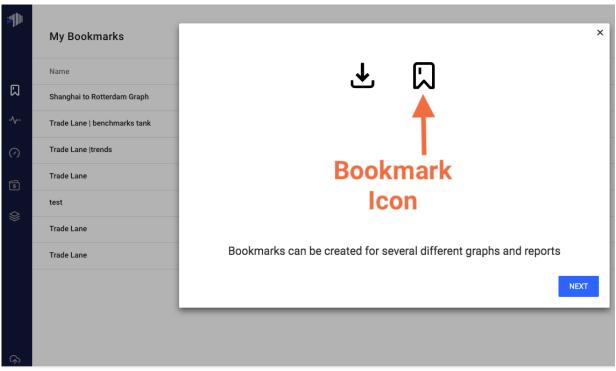
 Removing aggregation level on very high level regions: Northern Europe all ports, Far East all ports



### Support and Documentation

Extended our FAQ and documentation We now have 80+ (added 40 articles in last 3 months) Built an onboarding structure for all out customers







#### Feeder Rates

Launched Feeder rates for Europe and Asia

Approximately 18k feeder rates available on the system

Expanding to North America, Meditteranean, ...



### Reefer and tank rates

40' REEFER HC A ~

Market Metrics: LONG TERM - ALL → MARKET AVERAGE →

Origin - Destination	Change from a Week Ago	Today's Rate
Northern Europe - Far East	<b>↓</b> \$ 6 (0.23 %)	\$ 2 548
Mediterranean - Far East	<b>◆</b> \$1 (0.03 %)	\$3155
North America West Coast - Far East	\$0(0%)	\$ 2 930
North America East Coast - Far East	\$0(0%)	\$ 3 266
Far East - Mediterranean	\$0(0%)	\$ 2 181
North America East Coast - Mediterranean	<b>◆</b> \$1 (0.03 %)	\$ 3 649
South East Asia - Mediterranean	\$0(0%)	\$ 2 630
Northern Europe - North America East Coast	<b>◆</b> \$6 (0.18 %)	\$3317
Mediterranean - North America East Coast	\$0(0%)	\$ 3 438
South East Asia - North America East Coast	\$0(0%)	\$ 4 024
Northern Europe - North America West Coast	<b>♦</b> \$ 14 (0.36 %)	\$ 3 826
South East Asia - North America West Coast	\$0(0%)	\$2016
South East Asia - Northern Europe	\$0(0%)	\$ 1 908
Far East - Northern Europe	\$0(0%)	\$1920
North America East Coast - Northern Europe	\$0(0%)	\$ 3 539

#### **XENETA**

Significant and extensive coverage on 40RF long contracts

Limited and expanding coverage on reefer spot and tank market



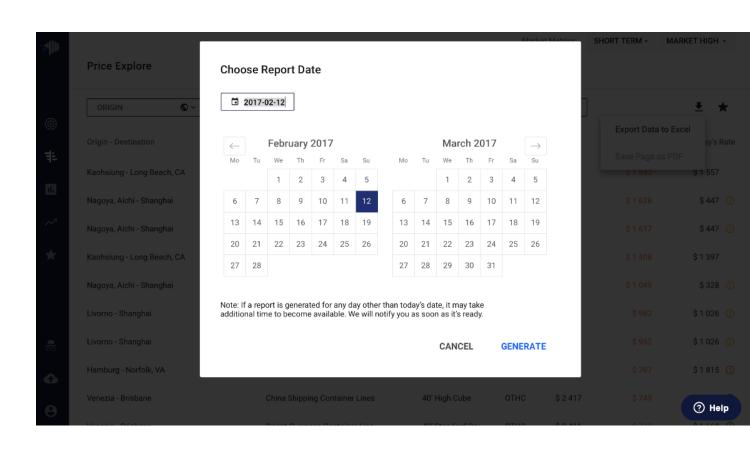
## Historical and Performance Reporting

Choose date for export of price information

Automatic monthly market report for spent analytics

Enhanced customization (THC methodology)

Enhanced visualizaitons





## Carrier Spread and Lane Analysis

First prototype for comparing your prices to a specific carrier

First design of more detailed lane graphing

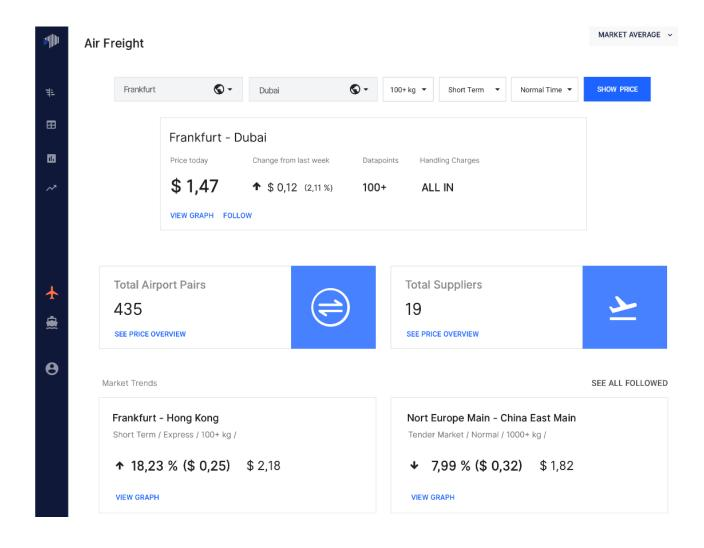
# Airfreight

Currently building Xeneta Air

Built a data model and designed UI

Started importing data and verifying data model

#### **XENETA**



#### **XENETA**

## Roadmap



- Revised Mediterranean Structure
- Historical Price Reporting
- More Feeder Regions Supported

- Performance Reporting
- Xeneta Air
- Supplier Spread v1

- Supplier Spread v2
- Lane Analysis